Lecture 18

Taylor Polynomials

18.1 Derivatives of polynomials are easy to compute at certain places

Exercise 18.1.1. Consider the function

$$T(x) = 5 + (x - \pi) + 9(x - \pi)^{2} + 17(x - \pi)^{3} + 19(x - \pi)^{4}.$$

This is a degree four polynomial.

- (a) Compute $T(\pi)$. Hint: Do not FOIL out the powers of $x \pi$.
- (b) Compute $T'(\pi)$. Hint: Do not FOIL out the powers of $x \pi$.
- (c) Compute $T''(\pi)$. Hint: ... Guess the hint.
- (d) Compute the *third* derivative of T at $x = \pi$. (The third derivative is the derivative of the second derivative.) This is sometimes written T'''(3), or sometimes $T^{(3)}(\pi)$.
- (e) Compute $T^{(4)}(\pi)$. That is, compute the fourth derivative of T at $x = \pi$.

Exercise 18.1.2. Suppose you have a degree four polynomial of the form

$$T(x) = b_0 + b_1(x - a) + \frac{b_2}{2}(x - a)^2 + \frac{b_3}{3!}(x - a)^3 + \frac{b_4}{4!}(x - a)^4$$

where $a, b_0, b_1, b_2, b_3, b_4$ are real numbers. (Some notes:

- Remember that 4! is a "factorial." It is a shorthand for the expression $4 \times 3 \times 2 \times 1$. Likewise, $3! = 3 \times 2 \times 1$.
- If it helps, you can choose to replace b_0, b_1 , and so forth with concrete numbers like 12 or π . But I want you to get practice reasoning without making those kinds of substitutions. The important point here is that $a, b_0, b_1, b_2, b_3, b_4$ are *not* numbers that change with x; they are constants.

End of notes.)

- (a) Compute T(a).
- (b) Compute T'(a).
- (c) Compute T''(a).
- (d) Compute $T^{(3)}(a)$.
- (e) Compute $T^{(4)}(a)$.

18.1. DERIVATIVES OF POLYNOMIALS ARE EASY TO COMPUTE AT CERTAIN PLACES3

Exercise 18.1.3. Suppose somebody tells you they have a function f(x), and that

- f(0) = 1.
- f'(0) = 0.
- f''(0) = -1.
- $f^{(3)}(0) = 0$.
- $f^{(4)}(0) = 1$.
- (a) Can you find a degree four polynomial T(x) such that
 - f(0) = T(0),
 - f'(0) = T'(0),
 - f''(0) = T''(0),
 - $f^{(3)}(0) = T^{(3)}(0)$, and
 - $f^{(4)}(0) = T^{(4)}(0)$?
- (b) Would you expect the graphs of T(x) and f(x) to be related in any way? Why or why not?

4

18.1.1 The definition

Definition 18.1.4. Let f be a function, and choose a real number a. The nth degree Taylor polynomial of f at a is the degree n polynomial T_n satisfying

- T(a) = f(a),
- $\bullet \ T'(a) = f'(a),$
- ...,
- $T^{(n)}(a) = f^{(n)}(a)$.

In other words, T_n is the polynomial whose value, derivative, second derivative, ..., and nth derivative at a all agree with those of f at a.

Based on the previous page, we know that the nth degree Taylor polynomial can be written as

$$T_n(x) = b_0 + b_1(x-a) + \frac{b_2}{2}(x-a)^2 + \ldots + \frac{b_n}{n!}(x-a)^n$$

where $b_1 = f'(a)$, $b_2 = f''(a)$, ..., $b_n = f^{(n)}(a)$. For example, the coefficient in front of $(x-a)^4$ is given by $\frac{f^{(4)}(a)}{4!}$.

And, on the previous page, you were finding the 4th degree Taylor polynomial to some mystery function f.

Exercise 18.1.5 (If there is time). Can you think of a trig function f that satisfies the conditions from the previous page? That is, so that

- f(0) = 1.
- f'(0) = 0.
- f''(0) = -1.
- $f^{(3)}(0) = 0$.
- $f^{(4)}(0) = 1$.

18.2 Example: cosine

Let $f(x) = \cos(x)$. We'll find the Taylor polynomials of f at a = 0. We'll also plot the graph of T_n next to the graph of $\cos(x)$ to compare.

18.2.1 Degrees 0 and 1

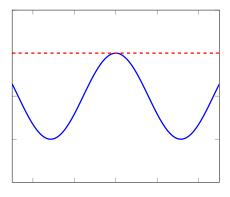
Because f(0) = 1 and f'(0) = 0, we can find the degree 0 and degree 1 Taylor polynomials as follows:

$$T_0(x) = 1$$

 $T_1(x) = 1 + \cos'(0)(x - 0)$
 $= 1 + 0(x - 0)$
 $= 1$

(Note that even though T_1 is called "degree one," it doesn't have a linear term, because the coefficient in front of (x - a) turns out to be zero.)

Here is the graph of T_0 and T_1 (in dashed red) along with the graph of $\cos(x)$ (in solid blue):



18.2.2 Degree 2 (and 3)

Because f''(0) = -1 and $f^{(3)}(0) = 0$, we can find the degree 2 and degree three Taylor polynomials as follows:

$$T_2(x) = 1 + 0(x - 0) + \frac{\cos''(0)}{2}(x - 0)^2$$

$$= 1 + \frac{-1}{2}x^2$$

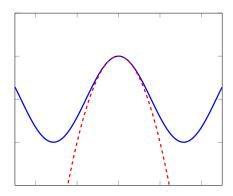
$$T_3(x) = 1 + \frac{-1}{2}x^2 + \frac{\cos'''(0)}{6}(x - 0)^3$$

$$= 1 + \frac{-1}{2}x^2 + \frac{0}{6}(x - 0)^3$$

$$= 1 + \frac{-1}{2}x^2$$

(Note that even though T_3 is called "degree three," it doesn't have a degree three term, because the coefficient in front of $(x-a)^3$ turns out to be zero.)

Here is the graph of $T_2(x)$ (which happens to be the same as $T_3(x)$ in this example) along with the graph of cosine:

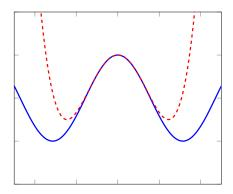


7

18.2.3 Degree 4 (and 5)

$$T_4(x) = 1 + \frac{-1}{2}x^2 + \frac{\cos^{(4)}(0)}{24}(x - 0)^4$$
$$= 1 + \frac{-1}{2}x^2 + \frac{1}{24}x^4$$
$$T_5(x) = 1 + \frac{-1}{2}x^2 + \frac{1}{24}x^4 + 0x^5$$
$$= 1 + \frac{-1}{2}x^2 + \frac{1}{24}x^4$$

Here is the graph of T_4 next to the graph of cosine:

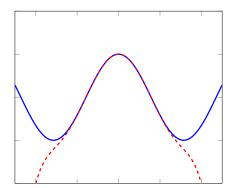


Are the graphs starting to look similar?

18.2.4 Degree 6

$$T_6(x) = 1 + 0x + \frac{-1}{2}x^2 + 0x^3 + \frac{1}{24}x^4 + 0x^5 - \frac{1}{720}x^6$$
$$= 1 + \frac{-1}{2}x^2 + \frac{1}{24}x^4 + \frac{-1}{720}x^6$$

Here is the graph of T_6 next to the graph of cosine:



The take-away: Taylor polynomials allow you to *approximate* a complicated function f by a simpler function (a polynomial), just by knowing the higher derivatives of f at a point a. As you can see from the graphs above, these approximations do a very good job $near\ a$. Further away from a, the polynomials may behave very differently from f.

18.3 Application: Approximating cos(0.5)

Most of us do not know what cos(0.5) is off the top of our heads. But we saw in our previous drawings that the Taylor polynomials have graphs that are very similar to the graph of cos(x) when we are near a = 0.

So what if we evaluate $T_n(0)$? We get the following numbers:

- $T_0(0.5) = 1$
- $T_2(0.5) = 1 + \frac{-1}{2}(0.5)^2 = 0.875$
- $T_4(0.5) = 0.87760416667$
- $T_6(0.5) = 1 + \frac{-1}{2}(0.5)^2 + \frac{1}{24}(0.5)^4 + \frac{-1}{720}(0.5)^6 = 0.87758246528$
- $T_8(0.5) = 1 + \frac{-1}{2}(0.5)^2 + \frac{1}{24}(0.5)^4 + \frac{-1}{720}(0.5)^6 + \frac{1}{40320}(0.5)^8 = 0.87758256216$

Try comparing these to what your calculator says $\cos(0.5)$ is. I think you'll be pleased!

18.4 Preparation for Lecture 19

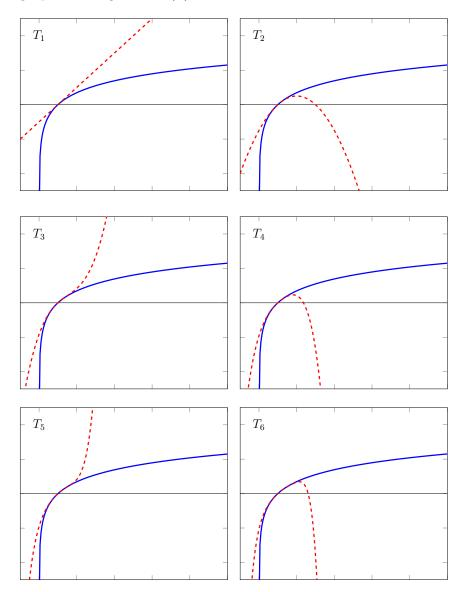
For next time, I expect you to be able to do the following. Let $f(x) = \ln x$.

- (a) Compute f(1).
- (b) Compute f'(1).
- (c) Compute f''(1).
- (d) Compute $f^{(3)}(1)$.
- (e) Compute $f^{(4)}(1)$.
- (f) Write the fourth degree Taylor polynomial $T_4(x)$ of $\ln x$ at a=1.

To get you started (you will not be given this one the quiz), here is the degree 2 Taylor polynomial:

$$T_2(x) = 0 + (x - 1) + \frac{-1}{2}(x - 1)^2.$$

And, for fun, here are graphs of various Taylor polynomials for ln(x) at a = 1, graphed along with ln(x):



Also for fun: Check out this website to have fun with Taylor polynomials for different functions:

https://www.geogebra.org/m/s9SkCsvC.